





	2.9 Valuation	Issues
	EPS and P/E Ratios sense for REITs	make little
	Net Income Plus: Depreciation Gain on Property Sales <b>Funds From Operations</b>	2006 2005 %   540 430 2.2   440 420 (100)   (300) (100) 500   680 750 9.3
Arshad Zaman	Minus: Capital Expenditures Minus: Other Amortizations Adjusted FFO	(180) (150) <u>N/A N/A</u> <u>500</u> <u>600</u> -16.6







## 3.2 Riba of Hadith Gold for gold, الذهب بالذهب و silver for silver, الفضبه بالفضبه و البر wheat for wheat, بالبر و الشعبر بالشعير barley for barley, و التمر بالتمر و dates for dates, salt for salt, like for الملح بالملح مثلا بمثل like, equal for سواء بسوآء يدابيد equal, hand to فاذا اختلفت هذه hand; but if the kinds differ, trade الاصناف فبيعوا كيف as you like, as long شءتم اذا کان پدا بید ـ as it is hand to [ رواه مسلم، و غیره ] hand. [Muslim, et. al.] shad Zaman

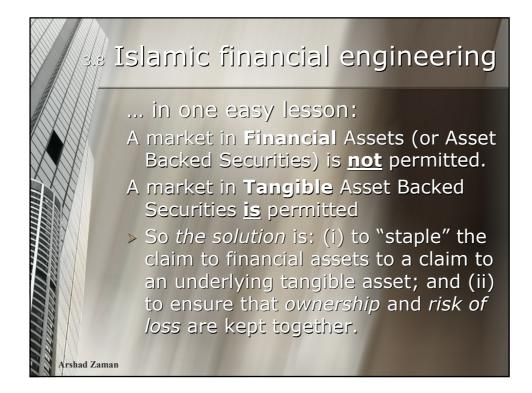






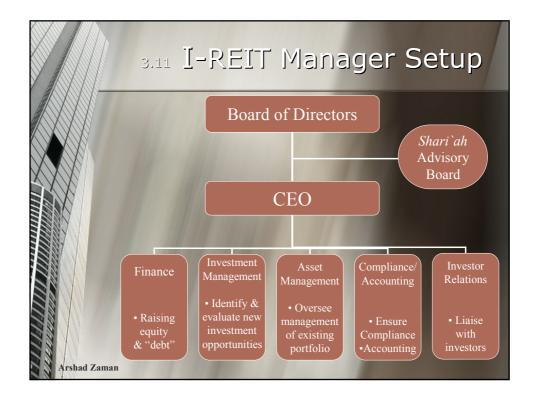








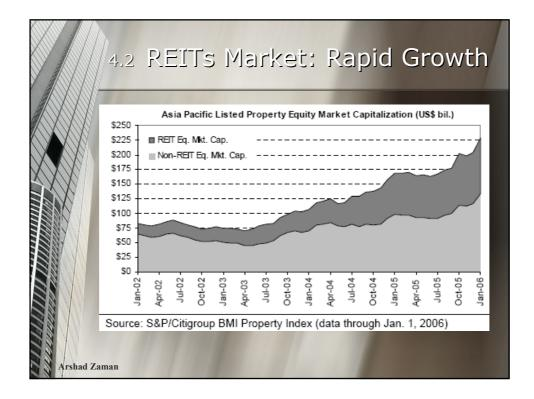


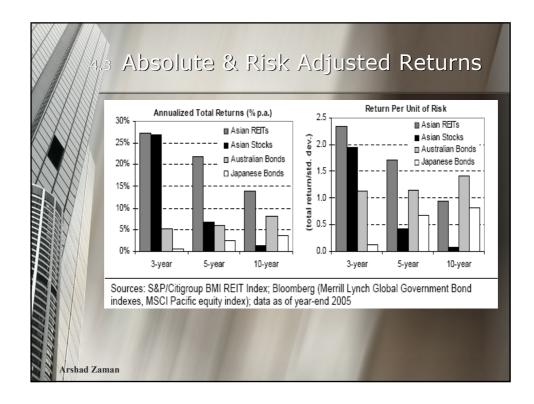


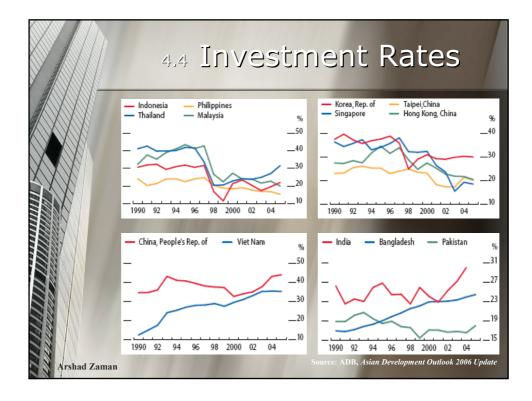












	4.5 World Economy Prospects			
	Indicators	2006	2007	2008- 2011
	Growth: Industrial Countries	3.1	2.7	2.7
	Rest of the World	7.3	7.2	6.7
	Prices: Manufactures	2.2	2.3	1.2
	Oil	29.7	9.1	-2.1
	Non-Fuel Primary Com.	22.1	- 4.8	6.1
	Inflation: Industrial Countries	2.6	2.3	2.2
	Rest of the World	5.2	5.0	4.2
	Int. Rates (%): Real 6m LIBOR	2.4	3.5	3.5
	World Real LT-IR	1.8	2.7	3.1
		: IMF, World I	Economic Out	look, Sep 2006
Arshad Zaman	and the second second			

	4.6 Regional Growth	n Pro	ospe	ects
	Real Economic Growth	2006	2007	2008- 2011
	"Rest of the World"	7.3	7.2	6.7
	Africa	5.4	5.9	5.1
	Central & Eastern Europe	5.3	5.0	4.7
	Central Asia (CIS)	6.8	6.5	5.7
	Developing Asia	8.7	8.6	8.0
	Middle East	5.8	5.4	5.4
	Western Hemisphere	4.8	4.2	3.7
	Source	: IMF, World I	Economic Out	look, Sep 2006
Arshad Zaman				

	4.7 Investment F	Pros	pects	5
	Investment/GDP Ratios	2006	2007	2008- 2011
	"Rest of the World"	27.3	28.2	29.8
	Africa	21.8	22.1	22.9
	Central & Eastern Europe	24.9	25.6	26.6
	Central Asia (CIS)	20.5	20.8	22.5
	Developing Asia	36.3	37.9	39.5
	Middle East	23.1	23.6	25.6
	Western Hemisphere	20.7	21.1	21.3
	Source	e: IMF, <i>World</i>	Economic Out	<i>look</i> , Sep 2006
Arshad Zaman	If the part of the second			





